

Fund Objective

SICO Kingdom Equity Fund is an open-ended public investment fund that aims to achieve long-term capital appreciation by investing in shares listed in the main Saudi stock market and the parallel market, Nomu.

Fund Facts

Fund start date	1-Jan-2024				
Unit price upon offering	SAR 10.00				
Fund size (Class A)	10,365,939				
Fund type	Open Ended Saudi Equity Equity				
Currency	Saudi Riyal				
Risk Level	High Risk				
Benchmark	S&P Saudi Arabia Domestic Total Return				
Number of distributions	None				

Percentage of fees for the management of the invested funds	0.75% per annum of Net Assets
Investment advisor and fund sub-manage	N/A
Number of days of the weighted average	N/A

Price Information

Unit Price (SAR)	10.3659
Change in unit price (compared to previous quarter)*	3.66%
Dual unit price for money market funds, and debt instruments funds with fixed income	N/A
Total units of the fund (Class A)	1,000,000
Total net assets (Class A)	10,365,939
P/E ratio	25.93
*channe in unit prices is dividend adjusted	

Fund Information

Total expense ratio to net average assets (%)	0.49%
Borrowing percentage to net assets value (%)	N/A
Dealing expenses	20,021
Percentage of dealing expenses to net average assets (%)	0.12%
Amount of fund manager's investments to net asset value	None
Percentage of fund manager's investments to net asset value (%)	0.0%
Distributed profits	None
Percentage of Distributed profits	None

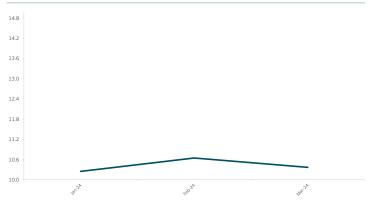
Details of the fund's ownership investments

Full ownership	100%
Usufruct right	N/A

Contact Information

Phone Number	8001010008 (inside KSA) +966 11 521 3835 (Outside KSA)
Website	www.sicocapital.com
Email	amd@sicocapital.com

Unit Price Performance



Returns

	3 Months	YTD	1 Year	3 Years	5 Years
Fund Performance	3.7%	3.7%	n/a	n/a	n/a
Benchmark Performance	5.5%	5.5%	n/a	n/a	n/a
Performance Difference	-1.8%	-1.8%	n/a	n/a	n/a

Performance and Risks

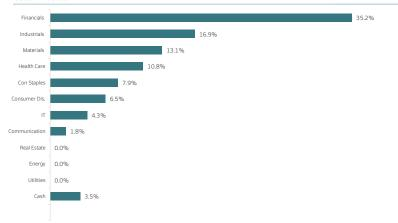
Performance and Risks Standards	3 Months	YTD	1 Year	3 Years	5 Years
Standard Deviation	11.7%	11.7%	n/a	n/a	n/a
Sharp indicator	1.1	1.1	n/a	n/a	n/a
Tracking Error	4.6%	4.6%	n/a	n/a	n/a
Beta	0.89	0.89	n/a	n/a	n/a
Alpha	-6.0%	-6.0%	n/a	n/a	n/a
Information Index	-1.80	-1.80	n/a	n/a	n/a

Returns are adjusted for dividends
Performance & risk standards are annualized
Pick free rate is average 3M SAIROR since incention

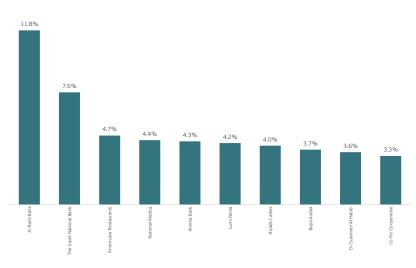
Geographical Allocation



Sector Allocation



Top 10 Holdings



The control of the co