# SC-SKEF Class B Quarter Statement - March 2024

#### Fund Objective

SICO Kingdom Equity Fund is an open-ended public investment fund that aims to achieve long-term capital appreciation by investing in shares listed in the main Saudi stock market and the parallel market, Nomu.

## Fund Facts

Fund Facts					
Fund start date	1-Jan-2024				
Unit price upon offering	SAR 10.00				
Fund size (Class B)	11,858,830				
Fund type	Open Ended Saudi Equity Equity				
Currency	Saudi Riyal				
Risk Level	High Risk				
Benchmark	S&P Saudi Arabia Domestic Total Return				
Number of distributions	None				
Percentage of fees for the management of the invested funds	1.0% per annum of Net Assets				
Investment advisor and fund sub-manage	N/A				
Number of days of the weighted average	N/A				

#### Price Information

Unit Price (SAR)	10.363
Change in unit price (compared to previous quarter)*	3.63%
Total units of the fund (Class B)	1,144,343
Total net assets (Class B)	11,858,830
P/E ratio	25.93
*change in unit prices is dividend adjusted	

#### Fund Information

Total expense ratio to net average assets (%)	0.49%			
Borrowing percentage to net assets value (%)	N/A			
Dealing expenses	20,021			
Percentage of dealing expenses to net average assets (%)	0.12%			
Amount of fund manager's investments to net asset value (Class B)	None			
Percentage of fund manager's investments to net asset value (%)	0.0%			
Distributed profits	None			
Percentage of Distributed profits	None			

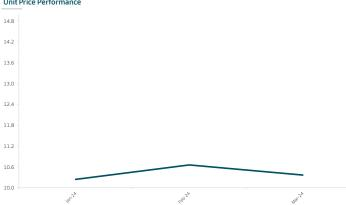
#### Details of the fund's ownership investments

Full ownership	100%
Usufruct right	N/A

#### **Contact Information**

Phone Number	8001010008 (inside KSA) +966 11 521 3835 (Outside KSA)				
Website	www.sicocapital.com				
Email	amd@sicocapital.com				

### Unit Price Performance



#### Returns

	3 Months	YTD	1 Year	3 Years	5 Years
Fund Performance	3.6%	3.6%	n/a	n/a	n/a
Benchmark Performance	5.5%	5.5%	n/a	n/a	n/a
Performance Difference	-1.9%	-1.9%	n/a	n/a	n/a

### Performance and Risks

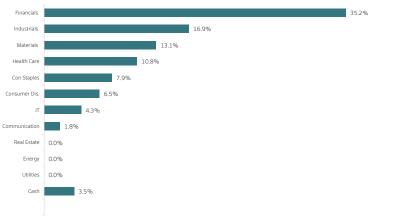
Performance and Risks Standards	3 Months	YTD	1 Year	3 Years	5 Years
Standard Deviation	11.9%	11.9%	n/a	n/a	n/a
Sharp indicator	1.0	1.0	n/a	n/a	n/a
Tracking Error	4.60%	4.60%	n/a	n/a	n/a
Beta	0.95	0.95	n/a	n/a	n/a
Alpha	-7.2%	-7.2%	n/a	n/a	n/a
Information Index	-1.80	-1.80	n/a	n/a	n/a

Returns are adjusted for dividends Performance & risk standards are annualized Risk free rate is average 3M SAIBOR since inception

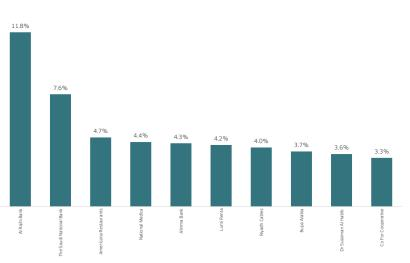
### **Geographical Allocation**



# Sector Allocation



# Top 10 Holdings



vial does not quarantee the performance of any investment in the Past performance is not investment and under the sense of any investment is variable and many investment is variable and investment is variable and investment investment

## SICO Capital Company-Closed Joint Stock Company with a paid up of S.R.60,000,000 - C.R.1010259328, P.O. Box 64666 Riyadh 13542 - Kingdom of Saudi Arabia-CMC Tower, 7702 King Fahad Road AlMalga District, 5th floor -Toil-free Number 8001010008 (Inside KSA) +966 11 521 3835 (Outside KSA) - CMA Authorisation No. 08096-37