

Fund Objective

The Fund seeks to invest in Sharia-compliant money market instruments and maximize short-term capital growth while preserving the invested capital.

Fund Facts

T dild T dets						
Fund start date	1-Jun-2016					
Unit price upon offering	SAR 10.00					
Fund size	46,766,090.32					
Fund type	Open Ended Shariah Compliant Money Market					
Currency	Saudi Riyal					
Risk Level	Low Risk					
Benchmark	1M SAIBOR					
Number of distributions	N/A					
Percentage of fees for the management of the invested funds RIYAD SAR TRADE FUND ITQAN FUND FOR MURABAHAT AND SUKUK	0.5% per annum of Net Assets 0.25% per annum of Net Assets					
Investment advisor and fund sub-manage	N/A					
Number of days of the weighted average	197.69					

Price information

Frice information	
Unit Price (SAR)	12.4929
Change in unit price (compared to previous quarter)	1.29%
Dual unit price for money market funds, and debt instruments funds with fixed income	N/A
Total units of the fund	3,743,420
Total net assets	46,766,090.32
P/E ratio	N/A

Fund information

Total expense ratio to net average assets (%)	0.15%
Borrowing percentage to net assets value (%)	N/A
Dealing expenses	N/A
Percentage of dealing expenses to net average assets (%)	N/A
Amount of fund manager's investments to net asset value	13,448,306.32
Percentage of fund manager's investments to net asset value (%)	28.76%
Distributed profits	N/A
Percentage of Distributed profits	N/A

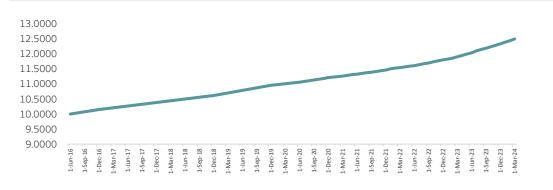
Details of the fund's ownership investments

Full ownership	100%
Usufruct right	N/A

Contact Information

Phone Number	8001010008 (inside KSA) +966 11 521 3835 (Outside KSA)				
Website	www.sicocapital.com				
Email	amd@sicocapital.com				

Unit Price Performance



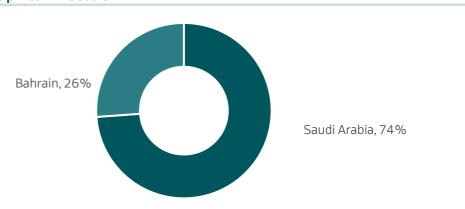
Revenue

	3 Months	YTD	2 Year	3 Years	5 Years
Fund Performance	1.29%	1.29%	4.97%	10.92%	16.76%
Benchmark Performance	1.48%	1.48%	5.93%	10.49%	13.89%
Performance Difference	-0.18%	-0.18%	-0.97%	0.42%	2.87%

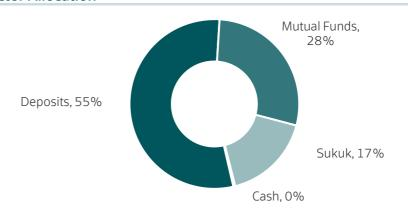
Performance and Risks

1 CHOITIGHEE GHG KISKS					
Performance and Risks Standards	3 Months	YTD	1 Year	3 Years	5 Years
Standard Deviation	0.13%	0.13%	0.29%	0.39%	0.67%
Sharp Ratio	-1.28	-32.83	-2.65	4.75	5.62
Tracking Error	0.13%	0.13%	0.28%	0.19%	0.43%
Beta	-1.05	-1.05	1.43	0.44	0.46
Alpha	-0.18%	-0.18%	-0.97%	0.42%	2.87%
Information Index	-1.37	-1.37	-3.49	2.25	6.63

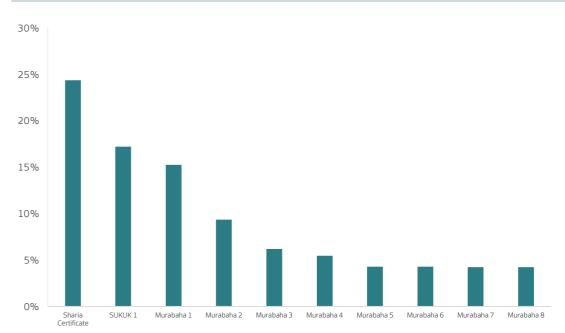
Geographical Allocation



Sector Allocation



Top 10 Holdings



SICO Capital does not guarantee the performance of any investment. The Past performance is not necessarily a guide to future performance. The price & value of or income from your investment is variable and may increase or decrease and the investor may get back less than invested. The fund invests in securities as per the Terms & Conditions of the Fund and therefore is exposed to various types of risk which the investor should read and be aware of. The fund manager has no obligation to redeem units at the offer value; and that the value of units and the income from them can go down as well as up. The investment may not be suitable for all types of investors. SICO Capital recommends to all investors that they should seek advice from their investment adviser. Participating in an investment carries an inherent risk of loss. Investments are subject to investment risks; please refer to the terms and conditions for more details about the related risks. To obtain a copy of the fund Terms and Conditions and financial statements, please visit our website on www.sicocapital.com or call 8001010008 or visit our offices as per the address below. SICO Capital or its affiliates may invest into the fund or its related securities. SICO Capital also carries on other independent securities business such as Corporate Finance, Investment Banking & Brokerage and that it or its affiliates may be providing or may have provided in the past 12 months, other securities business services to the issuers of securities, in which the Fund may invest from time to time.