

SICO MENA Equity Fund - Class B

Fund Objective

SICO MENA Equity Fund is an open-ended public fund that aims to achieve long-term capital appreciation by investing in Shariah compliant companies listed in the MENA markets.

Fund Facts

Fund start date *	27-Feb-2025				
Unit price upon offering	10.00				
Fund size	SAR 27,374,994				
Fund type	Open Ended Shariah Compliant				
Currency	Saudi Riyal				
Risk Level	High Risk				
Benchmark **	S&P Pan Arab Shariah Index				
Number of distributions	N/A				
Management Fees	1.50% per annum of Net Assets				

^{*} The fund was launched on 21 April 2019 and Class B was incepted on 27 February 2025, the date on which the fund has been converted to MENA Fund.

Price Information

Unit Price	SAR 21.3185
Change in unit price (compared to previous quarter)*	3.46%
Total units of the fund	1,284,096
Total net assets	27,374,994
P/E ratio	19.97

*change in unit prices is dividend adjusted

Fund Information

Total expense ratio to net average assets	0.46%
Borrowing percentage to net assets value	Nil
Dealing expenses in 2025	SAR 69,799
Percentage of dealing expenses to net average assets	0.14%
Fund Manager's investment in the Fund	Nil
Percentage of fund manager's investments to net asset value	Nil
Distributed profits in 2025	Nil
Percentage of Distributed profits	Nil

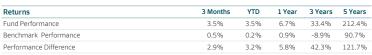
Details of the Fund's Ownership Investments

Full ownership	100%
Usufruct right	N/A

Contact Information

Phone Number	8001010008 (inside KSA) +966 11 521 3835 (Outside KSA)
Website	www.sicocapital.com
Email	info@sicocapital.com





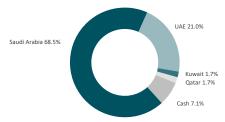
sturns are adjusted for dividends

Performance and Risks	3 Months	YTD	1 Year	3 Years	5 Years
Standard Deviation	12.9%	12.9%	12.5%	13.6%	13.2%
Sharpe Ratio	0.9	0.9	0.3	0.5	1.7
Tracking Error	7.5%	7.5%	6.8%	8.7%	7.8%
Beta	1.1	1.1	0.9	0.9	0.9
Alpha	12.6%	12.6%	5.6%	12.3%	13.3%
Information Index	1.7	1.7	0.9	1.5	1.5

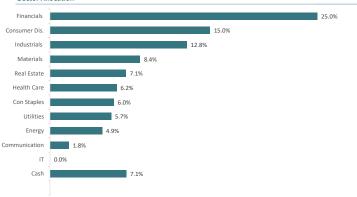
•

Risk free rate is average 3M SAIBOR since inception

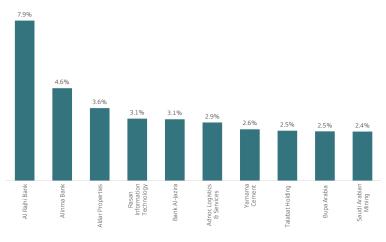
Geographical Allocation



Sector Allocation



Top 10 Holdings



NCC Capital does not guarantee the performance of any investment. The PRSs performance is not necessarily a guide to future performance. The price is exposed to various years of risk which is necessarily a guide to future performance. The price is exposed to various years of risk which is necessarily a guide to future performance in our performance is not necessarily a guide to future performance in our performance is not necessarily a guide to future performance in our performance is not necessarily and the value of the invest man for the future performance in our performance is not necessarily a guide to future performance in our performance is not necessarily a guide to future performance in our performance is not necessarily a guide to future performance in our performance in our performance is not necessarily a guide to future performance in our performance in our performance is not necessarily a guide to future performance in our performance i

^{**} The benchmark for the fund prior to 27 February 2025 was S&P GCC Shariah Total Return